The Green Deserts. Steering committee meeting. Barcelona 20-21 / 03 / 2012

Universidad de Valladolid



ANALYSIS BY THE UVA TEAM FOR THE "GREEN DESERTS" PROJECT

E.T.S. Ingenierías Agrarias Palencia, March 2012 Zacarías Clérigo Pérez Fermín Garrido Laurnaga Salvador Hernández Navarro José Luis Marcos Robles Luis Ortiz Sanz



The lasts months we have been focussing on monitoring the plantation while using the Waterboxx. The following **OBJECTIVES** are used in our research:

Plant Viability

Control of the Waterboxx

Climatological study

1. Estimation of the plant viability by controlling the health status through field inspection

2. Visits to the field to observe the status of the Waterboxx and to check possible problems

3. Register the temperature, humidity inside- and outside the Waterboxx. Installation of field recorders

Improvement in the design of the remote sensing control

4. Improvements in the design camera support



OBJECTIVE 1: Estimation of the plant viability

Plant Viability

METHODOLOGY:

- Random sampling of 5 to 10% of the plants
- Precise location and identification by GPS
- Parameters:
 - vigor (activity)
 - height of the plant
 - a biotic damages
 - defoliation percentage
 - Temperature and water height in the Waterboxx





OBJECTIVE 1: Estimation of the Plants viability

Plants viability

RESULTS:

- Damage by frost and low temperatures:
 - Reversible damage in the plants with the Waterboxx
 - Irreversible damage in the control plants
- Damage by wildlife: moles and rabbits
 - High percentage of death control plants
 - Low percentage of death plants with the Waterboxx



Results

OBJECTIVE 1: Estimation of the Plants viability

Plants viability

DAMAGE BY FROST AND LOW TEMPERATURES IN RIOFRÍO DE ALISTE

- Damage in control plants:
 - Most of the control plants have disappeared
- Damage in plants with the Waterboxx:
 - Most of the plants with the Waterboxx looked dry and some even death caused by frosts (close to -10° C)
 - Once checked inside the Waterboxx we observed that the plants were green inside because they are protected. Therefore, we expect that the plants will recover during spring.





Results

OBJECTIVE 1: Estimation of the Plants viability

Plants viability





Results

OBJECTIVE 1: Estimation of the Plants viability

Plants viability

DAMAGE BY WILDLIFE: MOLES AND RABBITS IN MATALLANA

• Damage in control plants:

- Most of the control plants have suffered irreversible damages
 Plants have disappeared or have been cut at the superior part
- Only in special cases the plant have been cut the sprout





Results

OBJECTIVE 1: Estimation of the Plants viability

Plants viability

DAMAGE BY WILDLIFE: MOLES AND RABBITS IN MATALLANA

• Damage in plants with the Waterboxx:

- Number of attacks is much less
- Most of the damage have been caused by the moles. They have digged galleries below the boxes and came inside





Results

OBJECTIVE 1: Estimation of the Plants viability

Plants viability





The lasts months we have been focussing on monitoring the plantation while using the Waterboxx. The following **OBJECTIVES** are used in our research:

Plant Viability

Control of the Waterboxx

Climatological study

1. Estimation of the plant viability by controlling the health status through field inspection

2. Visits to the field to observe the status of the Waterboxx and to check possible problems

3. Register the temperature, humidity inside- and outside the Waterboxx. Installation of field recorders

Improvement in the design of the remote sensing control

4. Improvements in the design camera support



OBJECTIVE 2: Control the status of the Waterboxx

Control of the Waterboxx

- Most of the Waterboxxes are in perfect conditions and are full with water
- Problems observed (already known):
 - Algae inside the boxes
 - Open Waterboxx by wrong installation or ice effect
 - Clogged holes by accumulation of dead leaves and mud
 - Wicks destroyed by moles



Resultado

OBJECTIVE 2: Control the status of the Waterboxx

Control of the Waterboxx





The lasts months we have been focussing on monitoring the plantation while using the Waterboxx. The following **OBJECTIVES** are used in our research:

Plant Viability

Control of the Waterboxx

Climatological study

1. Estimation of the plant viability by controlling the health status through field inspection

2. Visits to the field to observe the status of the Waterboxx and to check possible problems

3. Register the temperature, humidity inside- and outside the Waterboxx. Installation of field recorders

Improvement in the design of the remote sensing control

4. Improvements in the design camera support



Climatological study

METHODOLOGY:

- Recorders are installed in the different plots. Inside and outside the Waterboxx
- Maintenance and control of the data
- Results interpretation





OBJECTIVE 3: Watch the temperature, humidity inside and outside the Waterboxx.

Climatologicalal study

TEMPERATURE (° C)

COMPARISON BETWEEN TWO SAMPLES INSIDE AND OUTSIDE THE WATERBOXX

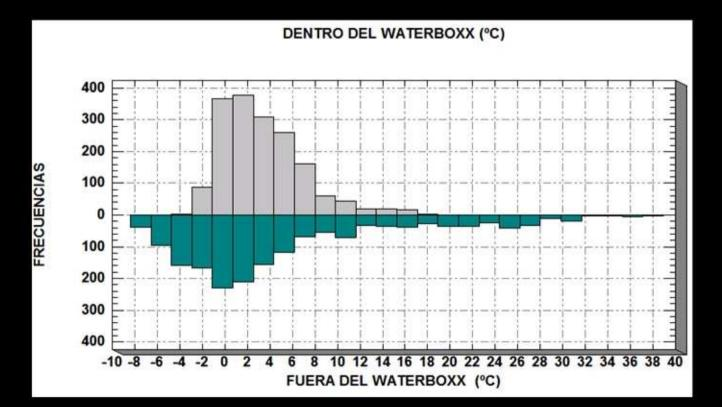
- Sample 1 INSIDE WATERBOXX (IW):
 - 1729 results between -3,0° C and 18,5°C
- Sample 2 OUTSIDE WATERBOXX (OW):
 - 1729 results between -9,5°C and 37,5°C

	IW	OW
Average	3,3°C	5,0°C
Standard deviation	3,6°C	9,5°C
Coefficient of	108,44%	187,86%
Variation Minimum	-3°C	-9,5°C
Maximum	-3 C 18,5°C	37,5°C
Range	21,5°C	47°C
Kange	21,5 C	1 / C

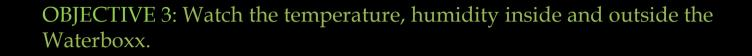


Climatologicalal study

TEMPERATURE (° C)

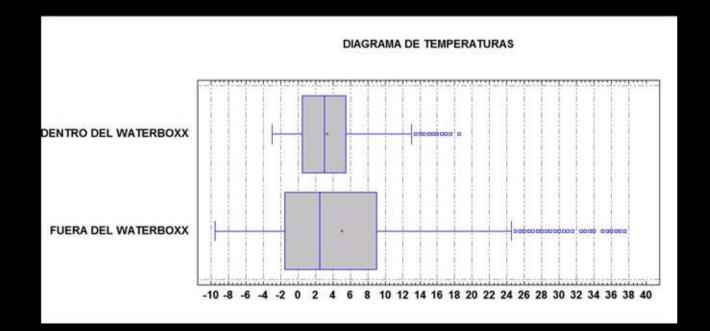






Climatological study

TEMPERATURE (° C)





Climatological study

(°C)IW	(°C)OW	DIFFERENCE
-3	-6	3
-3	-7	4
-3	-7,5	4,5
-3	-7	4
-2,5	-7,5	5
-2,5	-7,5	5
-2,5	-5 , 5	3
-2,5	-8	5,5
-2,5	-5 , 5	3
-2,5	-6,5	4
-2,5	-6,5	4
-2,5	-8	6,5
-2,5	-8,5	6
-2,5	-8,5	6
-2,5	-9	6,5
-2,5	-5 , 5	3
-2,5	-6,5	4

TEMPERATURE (° C)

(°C)IW	(°C)OW	DIFFERENCE
16	29	13
16	25,5	9,5
16	37,5	21,5
16	33,5	17,5
16	33,5	17,5
16,5	30	13,5
16,5	27,5	11
16,5	31,5	15
16,5	30	13,5
16,5	36	19,5
16,5	36,5	20
16,5	37,5	21
17	31	14
17	29,5	12,5
17	33	16
17,5	37	19,5
17,5	35,5	18
17,5	31,5	14



Climatological study

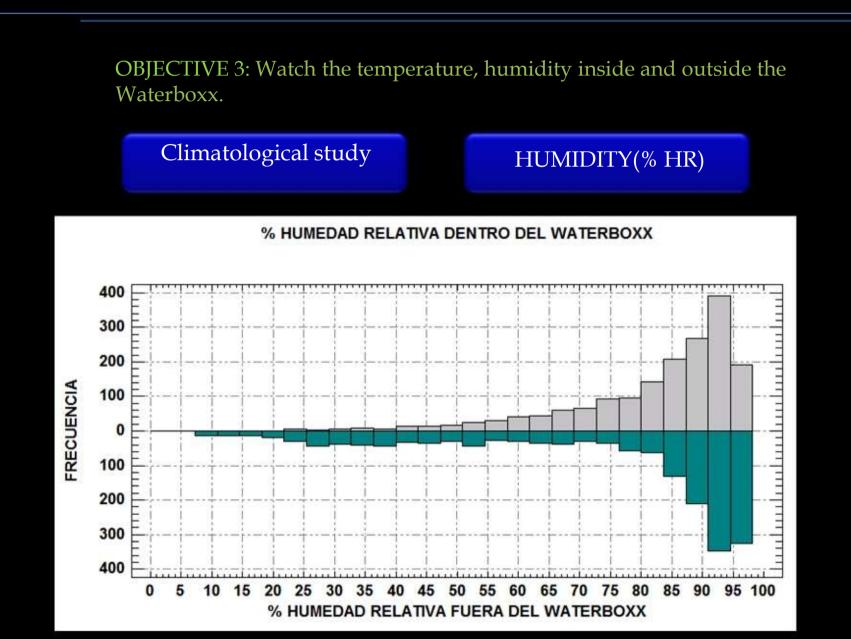
HUMIDITY (% HR)

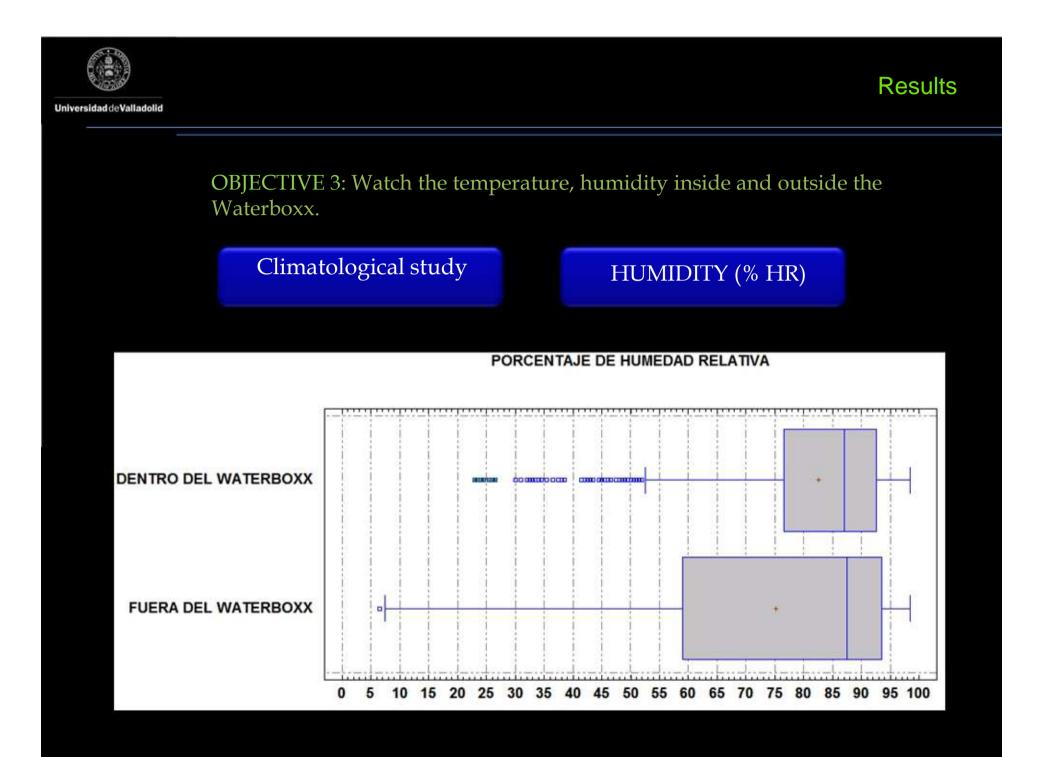
COMPARISON BETWEEN TWO SAMPLES -HUMIDITY(%RH)IW & HUMIDITY(%RH)OW

- SAMPLE 1 INSIDE WATERBOXX:
 - 1729 results between 23,0 and 98,5
- SAMPLE 2 OUTSIDE WATERBOXX:
 - 1729 results between 6,5 and 98,5

5	Humidity(%rh)DW	Humidity((%rh)FW
Results		1729	1729
Average	82,5124		75,1631
Standard deviation	13,9403		24,7487
Coefficient of Variation			16,89% 3
Minimum	23		6,5
Maximum	98,5		98,5
Range	75,5		92









Climatological study

(% HR)IW	(% HR)OW	DIFFERENCE
23	7,5	15,5
23,5	6,5	17
24	8,5	15,5
24,5	10	14,5
24,5	7,5	17
25,5	15,5	10
25,5	7,5	18
26	7,5	18,5
26,5	17	9,5
30	25,5	4,5
30	9	21
31	10	21
32	18	14
32	10	22
32,5	25,5	7
33	9	24

HUMIDITY (% HR)

(%HR)IW	(%HR)OW	DIFFERENCE
98	94,5	3,5
98	94	4
98	94	4
98	94	4
98	95	3
98	95,5	2,5
98	82,5	15,5
98	46,5	51,5
98	98	0
98	36,5	61,5
98	31,5	66,5
98,5	35,5	63
98,5	38,5	60
98,5	96	2,5



The lasts months we have been focussing on monitoring the plantation while using the Waterboxx. The following **OBJECTIVES** are used in our research:

Plant Viability

Control of the Waterboxx

Climatological study

1. Estimation of the plant viability by controlling the health status through field inspection

2. Visits to the field to observe the status of the Waterboxx and to check possible problems

3. Register the temperature, humidity inside- and outside the Waterboxx. Installation of field recorders

Improvement in the design of the remote sensing control

4. Improvements in the design camera support



OBJECTIVE 4: Improvement in the design of the remote sensing control

Improvements in the racks of drones camera support

METHODOLOGY:

- Research phase to adapt the rack prototype of cameras support to make it possible to obtain requested data through MDT technology
- Issues with weight and autonomy of the drones





Internacional Seminar



2012 IUFRO CONFERENCE DIVISION 5 FOREST PRODUCTS 8>13 JULY'12 ESTORIL CONGRESS CENTRE LISBON - PORTUGAL www.iufro2012.org



HOMEPAGE KEY DATES CALL FOR ABSTRACTS CONFERENCE THEMES PROGRAM KEYNOTE SPEAKERS TECHNICAL VISITS ORGANISATION SCIENTIST ASSISTANCE PROGRAM & YOUNG SCIENTIST PROGRAM UTL GRANTS DOWNLOADS CONFERENCE VENUE GREEN CONFERENCE REGISTRATION AND ACCOMMODATION SPONSOR SHIP AND EXHIBITION TRAVEL AND LOCAL INFORMATION OFFICIAL AIRLINE CARRIER SOCIAL PROGRAM USEFULL LINKS CONTACTS



PRELIMINARY PROGRAM AVAILABLE (click here for printable version in PDF)

Online Registration

Portugal Promotional Tourism Film | 2011

